

Economic Impact of Expanding Livestock Production

presented to Fremont Corn Expo January 7, 2016

Eric Thompson
Director, Bureau of Business Research, UNL
ethompson2@unl.edu
www.bbr.unl.edu





Outline

Potential for Growth

 Economic Impact from Expansion Scenarios





Outline

- UNL Report: Economic Impacts of Cattle, Hog, Dairy and Poultry Industry Changes
- Authors:
 - Bruce Johnson, Dept. of Agri. Economics
 - Eric Thompson, Dept. of Economics
 - Anil Giri, Dept. of Agri. Economics
 - Tschepelayi Kabata, Dept. of Agri. Economics





Potential For Growth

- The Ogallala Aquifer
- Industrial Production Complex
 — Golden
 Triangle, Suppliers and Processors
- Growth in Grain and Ethanol Production
- Opportunity to Expand Farm and Other Rural Population





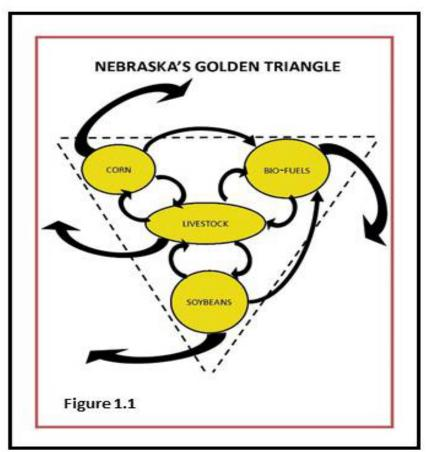
Nebraska Agriculture

#1 in irrigated acres with nine million acres
#1 in commercial red meat production
#1 (tied with Texas) for cattle-on-feed numbers
#2 in corn-based ethanol production
#3 in corn for grain production
#4 in soybean production
#5 in all hay production
#6 in all hogs and pigs, and #7 in hog slaughtering





Nebraska Agriculture- Golden Triangle







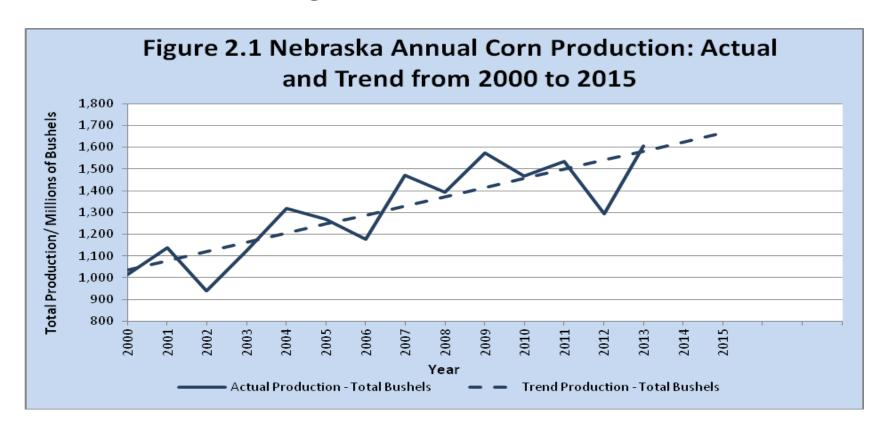
Potential For Growth

- A surge in irrigated crop production and ethanol production over the last 15 years
- The other component of the golden triangle – livestock production – has room to grow





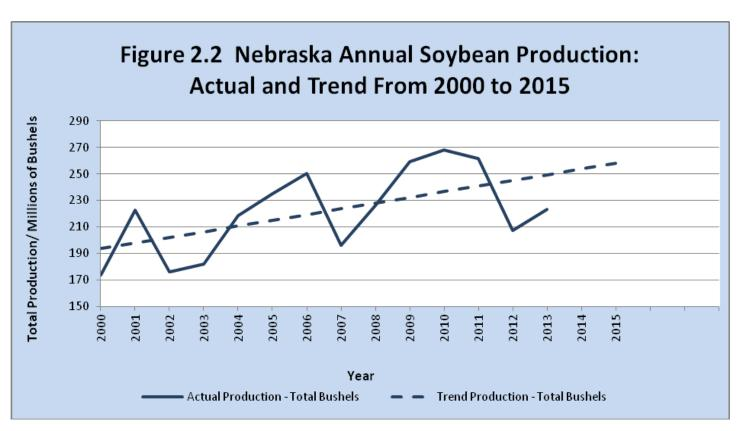
Nebraska Agriculture- corn production







Nebraska Agriculture-soybean production







Economic Impact From Expansion Scenarios

- Expansion of Production and Processing
 - Hog Finishing
 - Poultry
 - Dairy Herd
 - Fed Cattle





Economic Impact From Expansion Scenarios

- Statewide impacts broken into impacts for
 - agricultural production counties
 - processing counties
 - adjacent counties
 - rest of state





Economic Impact From Expansion Scenarios

- Results show there are large statewide impacts
- Especially large impacts in processing counties
- Significant benefits for Nebraska's cities





Economic Impact Hog Finishing – 25% Expansion

Measure

Output

Value-Added

Income

Jobs

Local Tax Revenue

Annual Amount

\$800.2 million

\$184.6 million

\$115.6 million

2,676

\$6.1 million





Distribution of Impact Hog Finishing – 25% Expansion

	Jobs	Income
Finishing Counties	21%	31%
Processing counties	52%	43%
Rest of Region	5%	3%
Rest of State	22%	22%





Project Rawhide

- Nebraska is a finalist for a fully integrated poultry processing operation with a leading global company.
- Great opportunity to diversify and increase farm income.
- Company seeks partnerships with 125-175 local farmers for a grower network of at least 330 barns.
- Estimated annual economic impact is over a billion dollars.
- You can learn more of this opportunity and how you can participate, by talking to Team Nebraska throughout the day or by visiting them from 3-4pm in the designated seminar area of the expo.





Economic Impact Dairy – Doubling of Herd

Measure Annual Amount

Output \$369.4 million

Value-Added \$158.9 million

Income \$78.5 million

Jobs 2,012

Local Tax Revenue \$6.2 million

Start Something.



Distribution of Impact Dairy – Doubling of Herd

	Jobs	Income
Finishing Counties	38%	36%
Processing counties	41%	40%
Rest of Region	7%	8%
Rest of State	14%	17%





Economic Impact Fed Cattle – 10% Increase

Measure

Output

Value-Added

Income

Jobs

Local Tax Revenue

Annual Amount

\$1,275.4 million

\$494.5 million

\$274.5 million

7,299

\$16.1 million





Distribution of Impact Fed Cattle – 10% Increase

	Jobs	Income
Finishing Counties	23%	20%
Processing counties	37%	32%
Rest of Region	17%	21%
Rest of State	23%	27%





THANK YOU

ANY QUESTIONS?

